

Damper actuator for adjusting dampers in technical building installations

- Air damper size up to approx. 2 m<sup>2</sup>
- Torque motor 10 Nm
- Nominal voltage AC/DC 24 V
- Control Open/close, 3-point



## Technical data

lectri		

Nominal voltage	AC/DC 24 V
Nominal voltage frequency	50/60 Hz
Nominal voltage range	AC 19.228.8 V / DC 19.228.8 V
Power consumption in operation	1.5 W
Power consumption in rest position	0.2 W
Power consumption for wire sizing	3.5 VA
Connection supply / control	Cable 1 m, 3x 0.75 mm²
Parallel operation	Yes (note the performance data)

## **Functional data**

Torque motor	10 Nm
Direction of motion motor	selectable with switch 0 (ccw rotation) / 1 (cw
	rotation)
Manual override	with push-button, can be locked
Angle of rotation	Max. 95°
Angle of rotation note	can be limited on both sides with adjustable
	mechanical end stops
Running time motor	150 s / 90°
Sound power level, motor	35 dB(A)
Mechanical interface	Universal shaft clamp 826.7 mm
Position indication	Mechanical, pluggable
Protection class IEC/EN	III, Safety Extra-Low Voltage (SELV)

# Safety data

Position indication	Mechanical, pluggable		
Protection class IEC/EN	III, Safety Extra-Low Voltage (SELV)		
Power source UL	Class 2 Supply		
Degree of protection IEC/EN	IP54		
Degree of protection NEMA/UL	NEMA 2		
Enclosure	UL Enclosure Type 2		
EMC	CE according to 2014/30/EU		
Certification IEC/EN	IEC/EN 60730-1 and IEC/EN 60730-2-14		
UL Approval	cULus according to UL60730-1A, UL60730-2-14 and CAN/CSA E60730-1 The UL marking on the actuator depends on the production site, the device is UL-compliant in any case		
Hygiene test	According to VDI 6022 Part 1 / SWKI VA 104-01, cleanable and disinfectable, low emission		
Type of action	Type 1		
Rated impulse voltage supply / control	0.8 kV		
Pollution degree	3		



# Technical data Safety data Ambient humidity Ambient temperature Storage temperature Servicing Weight Weight Ambient humidity Ambient humidity Ambient temperature -30...50°C [-22...122°F] -40...80°C [-40...176°F] -40...80°C [-40...176°F]

#### Safety notes



- This device has been designed for use in stationary heating, ventilation and air-conditioning
  systems and must not be used outside the specified field of application, especially in aircraft
  or in any other airborne means of transport.
- Outdoor application: only possible in case that no (sea) water, snow, ice, insolation or
  aggressive gases interfere directly with the device and that it is ensured that the ambient
  conditions remain within the thresholds according to the data sheet at any time.
- Only authorised specialists may carry out installation. All applicable legal or institutional installation regulations must be complied with during installation.
- The device may only be opened at the manufacturer's site. It does not contain any parts that
  can be replaced or repaired by the user.
- · Cables must not be removed from the device.
- To calculate the torque required, the specifications supplied by the damper manufacturers
  concerning the cross-section and the design, as well as the installation situation and the
  ventilation conditions must be observed.
- The device contains electrical and electronic components and must not be disposed of as household refuse. All locally valid regulations and requirements must be observed.

#### **Product features**

Simp	le di	irect	mou	nting
------	-------	-------	-----	-------

Simple direct mounting on the damper shaft with a universal shaft clamp, supplied with an anti-rotation device to prevent the actuator from rotating.

Manual override

Manual override with push-button possible (the gear train is disengaged for as long as the button is pressed or remains locked).

Adjustable angle of rotation

Adjustable angle of rotation with mechanical end stops.

High functional reliability

The actuator is overload protected, requires no limit switches and automatically stops when the end stop is reached.

#### Accessories

Electrical accessories	Description	Туре
	Auxiliary switch 1x SPDT add-on	S1A
	Auxiliary switch 2x SPDT add-on	S2A
	Feedback potentiometer 140 Ω add-on	P140A
	Feedback potentiometer 1 kΩ add-on	P1000A
	Feedback potentiometer 10 kΩ add-on	P10000A
Mechanical accessories	Description	Туре
	Actuator arm for standard shaft clamp (one-sided)	AH-25
	Shaft extension 240 mm ø20 mm for damper shaft ø822.7 mm	AV8-25
	Ball joint suitable for damper crank arm KH8	KG8
	Ball joint suitable for damper crank arm KH8 / KH10	KG10A
	Damper crank arm Slot width 8.2 mm, clamping range ø1018 mm	KH8
	Shaft clamp one-sided, clamping range ø826 mm with insert, Multipack 20 pcs.	K-ENMA
	Shaft clamp one-sided, clamping range ø826 mm, Multipack 20 pcs.	K-ENSA
	Shaft clamp reversible, clamping range ø820 mm	K-NA



## **Accessories**

Description	Туре
Form fit insert 8x8 mm, Multipack 20 pcs.	ZF8-NMA
Form fit insert 10x10 mm, Multipack 20 pcs.	ZF10-NSA
Form fit insert 12x12 mm, Multipack 20 pcs.	ZF12-NSA
Form fit insert 15x15 mm, Multipack 20 pcs.	ZF15-NSA
Form fit insert 16x16 mm, Multipack 20 pcs.	ZF16-NSA
Mounting kit for linkage operation for flat installation	ZG-NMA
Anti-rotation mechanism 180 mm, Multipack 20 pcs.	Z-ARS180
Baseplate extension for NMA to NM	Z-NMA
Position indicator, Multipack 20 pcs.	Z-PI

## **Electrical installation**



Supply from isolating transformer.

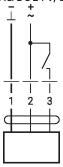
Parallel connection of other actuators possible. Observe the performance data.

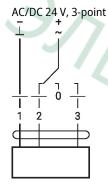
#### Wire colours:

- 1 = black
- 2 = red
- 3 = white

# Wiring diagrams

AC/DC 24 V, open/close

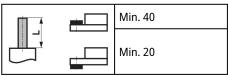




1	2	3		
	7	_/_	<b>(</b> )	<b>(</b>
_~	7	~	1	1
	_/_	_/_	stop	stop
_~	_/_	7	2	1

# **Dimensions**

# Spindle length



## **Clamping range**

	<u>OI</u>		
	826.7	≥8	≤26.7
*	820	≥8	≤20

<sup>\*</sup>Option: Shaft clamp mounted below (accessories K-NA needed)

